





> The Complete
Basement Entrance



## **Experience. Innovation.**

800.854.9724 WWW.BILCO.COM

### **PermEntry**®

The PermEntry Basement Entrance adds sales appeal and value to any home by providing convenient, direct access to basement areas. The product consists of a precast concrete stairwell and BILCO basement door that is delivered and installed on your foundation by a BILCO dealer



#### **PermEntry Benefits**

- Adds building code compliant emergency egress.
- Provides direct access to mechanical equipment, reducing traffic and damage to the main level of the home.
- Allows large furniture, bulky appliances and patio furniture to be easily moved into basement areas.
- Creates additional living space and saleable square footage.
- The PermEntry system works well on any new or existing concrete foundation.



- Holes for the special high-strength bolts are drilled through foundation.
- Facing surfaces are coated with self-sealing butyl resin strip sealant for a watertight seal. The PermEntry precast stairwell is then lowered into position onto the foundation footing.
- Precast stairwell is secured prior to backfill through foundation wall using built-in steel anchors.
   On a block or precast foundation, a permanent steel support is installed on a concrete slab underneath the precast unit.
- The BILCO door is anchored to the precast stairwell and caulked. The area is then backfilled and landscaped.



#### **Advantages and Features**

#### Concrete Stairwell

- Precast in one piece.
- Thoroughly vibrated for maximum density.
- Manufactured to rigid specifications for controlled high quality.
- A performance-proven product.
- Can be installed on poured concrete and concrete block foundations.
- Thousands installed since 1960.
- Satisfies IRC 2015 Building Code requirements for emergency egress in finished basements.



#### **BILCO Basement Door**

- Rugged heavy gauge steel construction (Also available in no maintenance polyethylene construction).
- Neat and trim appearance.
- Lift assistance for ease of operation.
- Flanged, weather resistant construction.
- Slide bolt locking mechanism (Optional keyed lock kit available).



See basement door section at www.BILCO.com for complete information on BILCO basement doors

### Log on to www.BILCO.com to find a sales representative near you.



an Amesbury Truth company

#### **Pre-Installation Requirements:**

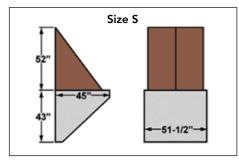
- 1. Provide truck access to within 10' of the center of the PermEntry unit.
- 2. Foundation footing and opening should be LEVEL, PLUMB and SQUARE.
- 3. Width of opening in foundation wall should be 40" maximum for all sizes.
- Ensure proper soil drainage at base of unit. A footing drain to daylight is recommended.
- 5. When foundation is backfilled, leave minimum work area for PermEntry installation as shown.
- 6. Basement floor or equivalent slab should be poured in the concrete wall.
- 7. Hold foundation tar coating back minimum 12" each side of opening.

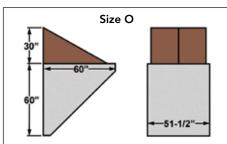
#### How to Measure:

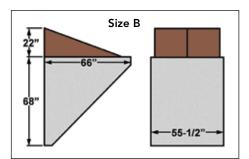
- 1. Determine the measurement from the finished grade to the foundation footing.
- 2. Refer to table below to select proper size. Top of casting should be a minimum of 2" above finished grade.
- Double check your pre-installation requirements and check site to determine that there is proper truck access to and from the PermEntry installation site.

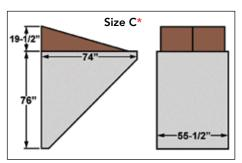
#### **Post-Installation Requirements:**

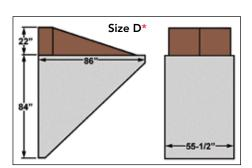
- Properly backfill and compact excavation with clean, suitable fill and/or stone.
   NEVER USE CONSTRUCTION DEBRIS and NEVER backfill higher than 2" below top of concrete casting.
- 2. Final grade should be adjusted to leave 2"-6" of casting above finished grade, immediately slope grade away from the PermEntry unit in all directions.
- Avoid locating down spouts or sump discharge near the PermEntry unit.
- 4. An insulated door at bottom of stairs is recommended to reduce heat loss.
- 5. For steel doors, if supplied with a red oxide primer finish, a finish coat must be applied within forty-five (45) days of installation. See paint label on interior of door leaf for complete instructions. If your door has a powder coat finish, no additional finishing is required.

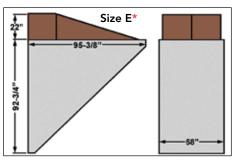


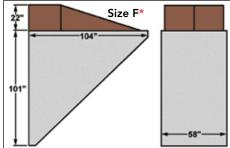










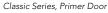


PermEntry Size	Footing to Grade
S	35" – 41"
0	52" – 58"
В	59" – 66"
C*	67" – 74"
D*	75" – 82"
E*	83" – 91"
F*	92" – 99"

\* Optional Ultra Series Door available for sizes C, D, E and F only

#### **BILCO Basement Door Models**







Classic Series, Powder Coat Door



Ultra Door, Ultra Series

Only available on Classic Series doors.

sizes B and C and extension panels.

#### **Powder Coat Finish Colors**



Powder Coated doors can be ordered with a keyed lock kit.

# Experience. Innovation.

- Commercial Access Products Fire Protection Products Safety Products
- Basement Access Products Basement Egress Products

The BILCO Company Phone: 800.854.9724 Fax: 740.455.3400

E-mail: residential@BILCO.com

WWW.BILCO.COM



