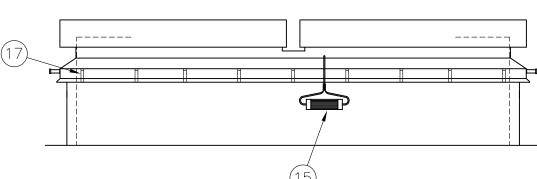
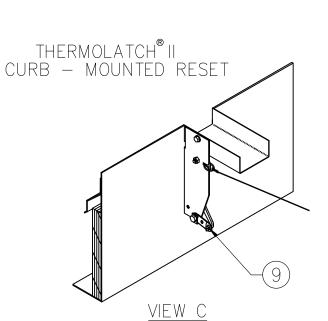


|              | DSH-           | SIZE CHAF      | RT  |
|--------------|----------------|----------------|---|
|              |                | <u>MODELS</u>  | 0175  |
| STEEL        | STEEL/ALUM     | ALUM           | SIZE<br>width x length                      |
| DSH4848      | DSH4848A       | DSH4848B       | 4'-0" x 4'-0"<br>[1220mm] x [1220mm]        |
| DSH4872      | DSH4872A       | DSH4872B       | 4'-0" x 6'-0"<br>[1220mm] x [1830mm]        |
| DSH4890      | DSH4890A       | DSH4890B       | <b>4'-0" x 7'-6"</b><br>[1220mm] x [2285mm] |
| DSH4896      | DSH4896A       | DSH4896B       | 4'-0" x 8'-0"<br>[1220mm] x [2440mm]        |
| DSH6060      | DSH6060A       | DSH6060B       | 5'-0" x 5'-0"<br>[1525mm] x [1525mm]        |
| DSH6072      | DSH6072A       | DSH6072B       | 5'-0" x 6'-0"<br>[1525mm] x [1830mm]        |
| DSH6084      | DSH6084A       | DSH6084B       | 5'-0" x 7'-0"<br>[1525mm] x [2135mm]        |
| DSH6096      | DSH6096A       | DSH6096B       | 5'-0" x 8'-0"<br>[1525mm] x [2440mm]        |
| DSH60120     | DSH60120A      | DSH60120B      | 5'-0" x 10'-0"<br>[1525mm] x [3050mm]       |
| DSH6666      | DSH6666A       | DSH6666B       | <b>5'-6" x 5'-6"</b><br>[1675mm] x [1675mm] |
| DSH66144     | DSH66144A      | DSH66144B      | 5'-6" x 12'-0"<br>[1675mm] x [3660mm]       |
| DSH7272      | DSH7272A       | DSH7272B       | 6'-0" x 6'-0"<br>[1830mm] x [1830mm]        |
| DSH66144, DS | SH66144A & DSH | H-66144B HAS ( | 4) COVERS                                   |



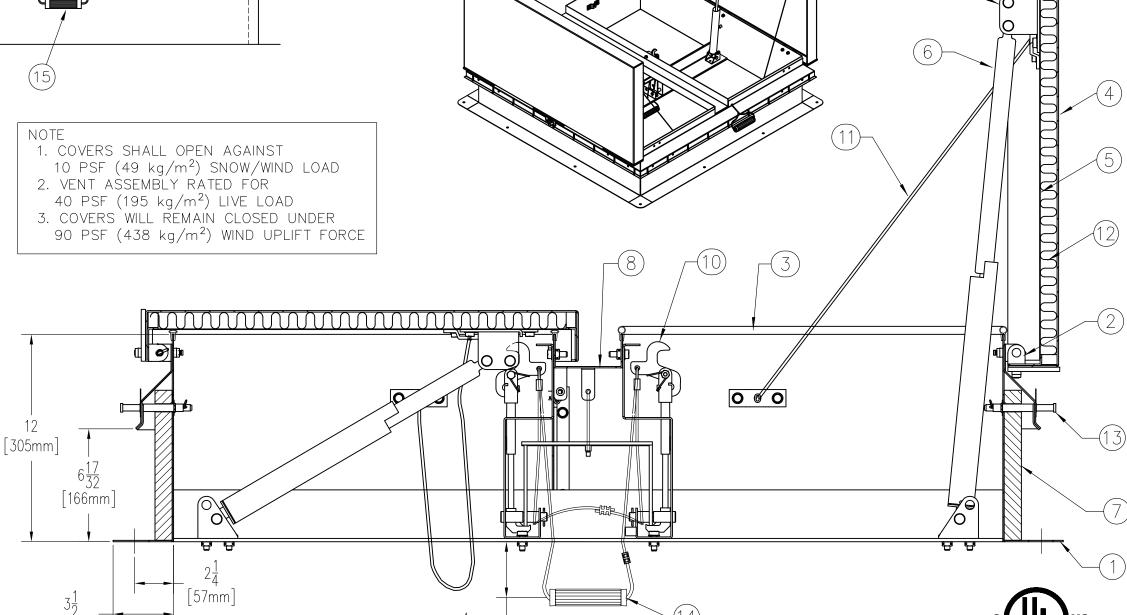
[89mm]



- 1. THERMOLATCH MECHANISM COVERS WILL OPERATE ONLY WHEN ACTIVATED A. MANUALLY
- B. BY HEAT AT 165° FUSIBLE LINK

  2. MANUFACTURER TO PROVIDE LABEL
  WITH INSTRUCTIONS TO RESET LATCH
  ON INTERIOR OF FRAME

THIS DRAWING IS THE PROPERTY OF THE BILCO COMPANY AND INCORPORATES INFORMATION WHICH IS PROPRIETARY. PUBLICATION AND/OR PUBLIC DISTRIBUTION IN WHOLE OR IN PART IS EXPRESSLY PROHIBITED WITHOUT THE PRIOR WRITTEN CONSENT OF THE BILCO COMPANY. THE INFORMATION CONTAINED HEREIN REMAINS THE PROPERTY OF THE BILCO COMPANY. ALL RIGHTS RESERVED.



SECTION

SHOWING ONE COVER OPEN

[102mm]

## SPECIFICA TIONS

- 1. FRAME W/ CAPFLASHING (CORNERS FULL WELDED)

  DSH 14 GAUGE PAINT BOND GALV. STEEL

  DSH A 14 GAUGE PAINT BOND GALV. STEEL

  DSH B 11 GAUGE ALUMINUM
- 2. PINTLE HINGE
- 3. EPDM GASKET (ALL AROUND FRAME)
- 4. COVER GAUGE

DSH - 14 GAUGE PAINT BOND GALV. STEEL DSH A - 11 GAUGE ALUMINUM

DSH B - 11 GAUGE ALUMINUM

5. COVER LINER

DSH - 22 GAUGE PAINT BOND GALV. STEEL DSH A - 18 GAUGE ALUMINUM

DSH B - 18 GAUGE ALUMINUM

- 6. GAS SPRINGS WITH INTEGRAL DAMPER & HOLD OPEN FEATURE
- 7. 1" RIGID FIBERBOARD INSULATION
- 8. FIXED CENTER DRAIN
- 9. 165° FUSIBLE LINK (EXTRA LINK PROVIDED)
- 10. THERMOLATCH II® POSITIVE HOLD/RELEASE MECHANISM
- 11. COVER RESTRAINT CABLE
- 12. 1" FIBERGLASS COVER INSULATION

DSH60120A - 2" FIBERGLASS COVER INSULATION DSH60120B - 2" FIBERGLASS COVER INSULATION

- 13. HOLD OPEN PIN RELEASE
- 14. PULL GRIP TO OPEN FROM INSIDE 1/8" DIA. STEEL CABLE
- 15. PULL GRIP TO OPEN FROM OUTSIDE 1/8" DIA. STEEL CABLE
- 16. COVER LATCH BRACKET
- 17. BILCLIP® FLASHING SYSTEM

SHOP FINISH:

STEEL: RED OXIDE PRIMER

ALUMINUM: MILL FINISH

HARDWARE: ZINC PLATED & CHROMATE SEALED (UNLESS OTHERWISE SPECIFIED)

THIS PRODUCT MAY BE INSTALLED ON EITHER A FLAT OR SLOPING ROOF. WHEN INSTALLED ON A SLOPE, THE HINGE SIDE MUST RUN PARALLEL WITH THE SLOPE. IF SLOPE EXCEEDS 30°, ADVISE FACTORY FOR MODIFICATION.

| <u>CUSTOMER:</u>                            |
|---|
|   |
|   |
|   |
|   |
| P.O. N°                                     |
|   |
| <u>JOB:</u>                                 |
| <u>-00D.</u>                                |
|   |
| SALES REP:                                  |
|   |
|   |
|   |
|   |
| Manufacturers of Doors for Special Services |
| THE BILCO COMPANY                           |
| New Haven, Connecticut 06505                |

DOUBLE LEAF FIRE VENT TYPE DSH
QTY MODEL SIZE



06-01-12 THE BILCO COMPANY